

Illinois Association of School Business Officials

May 2023

Teachers' Retirement System of the State of Illinois



Good Morning

TRS Representatives

Nick Stabler

Outreach Coordinator

Rob Pappas

Employer Services Manager

Lisa Locki

Employer Services Project Manager

Shiloah Tubbs

Deferred Compensation Manager

Today's Agenda

- > Key TRS Stats
- > TRS Investments
- > State Funding Update
 - Gemini System
- Supplemental Savings Plan
 - Questions & Discussion



Fiscal Year 2022 Key TRS Stats

> Finances

- ✓ Investments \$63 billion (down 2.1%)
- ✓ Revenue \$6.3 billion (earnings & contributions)
- ✓ Benefits Paid \$7.6 billion (up 3.9%)
- ✓ Investment Return (1.2%) net of fees

Long-Term Funded Status

- ✓ Total Liability \$143.5 billion (up 3.3%)
- ✓ Unfunded Liability \$80.6 billion (up 0.9%)
- ✓ Funded Ratio 43.8% (<u>up</u> 1.3%)

> Membership

- ✓ Total 439,833 (<u>up</u> 1.7%)
- ✓ *Active* 165,566 (<u>up</u> 4.1%)
- ✓ Inactive 144,801 (down 0.7%)
- ✓ Benefit Recipients 129,466 (up 1.5%)
- ✓ Average Pension, all retirees \$63,276 (up 2.3%)

> Membership Breakdown

- ✓ Active Tier 1 103,163 (down 1.8%)
 - (62.3% all active members)
- ✓ Active Tier 2 62,403 (up 15.6%)
 - (37.7% of all active members)
- ✓ Average Age of a Retired Member 73 years old
- ✓ Average Service Credit at Retirement 27 years

Source: Fiscal Year 2022 TRS Annual Report



TRS Investment Returns

EDITORIAL

to hide.

Retirement plans slapped by harsh 2022

Historic year puts plans on notice

1,000 largest U.S. retirement plans experienced record asset losses as equity, bond markets plunged

THE P&I 1000 ALTERNATIVES

By ROB KOZLOWSKI

U.S. retirement plans could not escape historically negative equity and fixed-income markets during the year ended Sept. 30 and stored the histher's percentage areas tooses in some asset class seeing significant losses. posted the highest-percentage asser losses in nearly half a century of Pensions & Invest.

In the year ended Sep. 30, the 1000 largest. In the year ended Sep. 30, the 1000 largest was the percentage of the second percenta

In this issue:

A look at the year in: Emerging markets debt Page 3 ► ESG Page 3 Defined contribution Page 1

- Inflation in DC plans Page 18 Hedge funds Page 18 Bond investing Page 19 ESG in emerging markets Page 39 Private credit Page 41
- Dur take on a bad year: Page 10 Data and graphics begin on For the full report, go to

sponsors. At least not in a positive sense. Despite a continuing economic recovery from the COVID-19 pander and coming off a prior fiscal year with near-record invest

Os. Nearly \$2 trillion in assets was wiped out in 12 month of that is timing, as P&I's report reflects data as of Sept. kets have had a little bit of a bounce back since then. But ty is that in a year in which equity and bond markets tumb n, it became clear which retirement plans were more for a high inflationary environment. Alternatives provided investment returns as plans were rewarded for higher ns to areas such as real estate, private equity and private nose that relied on a portfolio more closely resembling a

ning looked rosy a year ago when assets in the top 1,000 16.9%, but P&I cautioned in these pages that concerns tion, higher interest rates and overheated private market s could be major headwinds. Inflation and rising rates h

al 60% equity/40% bond mix quickly realized there was

been a constant the past year, but private market valuations have mostly held up ... for now. That will certainly be put to the test this ar as the U.S. and much of the world stare down a possible

Berkshire Hathaway Reports Major Losses Last Year, but Buffett Points to the Long Game

Not even Warren E. Buffett, one of the world's most successful investors, was immune last year to whipsawing markets.

But as his conglomerate, Berkshire Hathaway, reported a big loss, the billionaire executive urged shareholders to focus on the long term and the underlying health of his empire, which includes insurance, railroads, energy and stock holdings in the likes of Coca-Cola, American Express

Berkshire reported on Saturday that it lost \$22.8 billion last year, driven by \$53.6 billion in unrealized losses on its investments. That mirrored the experience of

But in his annual letter to shareholders, Mr. Buffett pointed to the shire's consumer products busi-scores of investors, eager to glean company's operating earnings, which are drawn from its underly-\$30.8 billion last year.

billion, giving Mr. Buffett more firepower to invest in stocks and, potentially, buy new companies.

Factoring Berkshire's invest- ance businesses, which generate results are likely to change easily quarter to quarter.

Berkshire's vast business em-

forces affecting the country.

nesses, which reported a 23 per- his thoughts on the global state of cent drop in earnings last year ing businesses and exclude those from 2021, hurt by lower demand paper investment values. On that and higher costs for raw materials basis, Berkshire earned a record and shipping. In its annual report, Berkshire said that it expected And its holdings of cash and continued soft demand in 2023 equivalents have grown to \$125 and that it planned to "right size" its operations and reduce product

ment performance into its overall the cash that powers Mr. Buffett's returns is "100 percent mislead- vast investments, also reported ing," Mr. Buffett wrote, since those underwriting losses from catastrophic events, like hurricanes, and a rise in auto claims at Geico. And BNSF Railway reported a other investors, who were hit by pire is often seen as a microcosm slight drop in earnings, in large propelling force has always re-wrote. market volatility as inflation rose of American industry. And many part because of the rising cost of turned," he wrote. "I have yet to

Weaknesses included Berk- shareholders - a must read for affairs - Mr. Buffett professed continued faith in the resilience of

He says that a \$22.8 billion bite is '100 The conglomerate's core insur- percent misleading.

the United States.

marker volumes as minimum strong as minimum stro make a long-term bet against cism that he himself pays little in sequences," he wrote.

Much of the letter was spent defending Berkshire's practices.

That included share buybacks, on which the company spent \$7.9 \$32 billion in federal taxes over billion last year. The practice has drawn criticism from lawmakers, tenth of 1 percent of all taxes that including Senator Elizabeth War- the government collected during ren, Democrat of Massachusetts, that time. who argue that it diverts money to Wall Street investors instead of to employee pay raises or new in- Berkshire's payments, no other

purchases are harmful to share- have needed to pay any taxes to holders or to the country, or par- the federal government," he ticularly beneficial to C.E.O.s, you "We count on the American illiterate or a silver-tongued demare listening to either an economic Tailwind and, though it has been agogue (characters that are not becalmed from time to time, its mutually exclusive)," Mr. Buffett

wealth, which Forbes estimates at \$106 billion. In his letter, Mr. Buffett said that Berkshire had paid the past decade, representing a

"Had there been roughly 1,000 taxpayers in the U.S. matching businesses nor any of the coun-"When you are told that all re- try's 131 million households would wrote, "Not a dime."

Mr. Buffett added a criticism of the federal government for spending significantly more than it collects in taxes, touching on a fight now bubbling in Washington over

> TRS investment return in FY 2022: -1.2%

> Median FY 2022 return for all public pension systems: -9.3%



Source: TRS investment reports Pension & Investments The New York Times

TRS Investment Returns

Total Portfolio Results

<u>Time Period</u>	<u>June 30, 2020</u>	<u>June 30, 2021</u>	<u>June 30, 2022</u>
	Fiscal Year	Fiscal Year	Fiscal Year
1 Year	+ 0.6%	+ 25.5%	-1.2%
3 Years	+ 4.7%	+ 9.9%	+7.6%
5 Years	+ 5.2%	+ 10.1%	+7.3%
10 Years	+ 8.3%	+ 8.4%	+8.2%
40 Years	+ 9.0%	+ 9.5%	+9.3%

- > TRS always focuses on <u>long-term</u> results more than on any one year because the System must be financially secure for *all members*, whether they're 85, 65, 45 or 25.
- > The current TRS assumed *long-term* rate of return is 7%.



Source: TRS annual reports

TRS Funding Update

Actuarial Funding vs. Actual State Funding

> FY 2022

Actuarial Payment \$8.9 billion Normal Cost \$1.2 billion Actual Statutory Payment \$5.7 billion Interest on the Debt \$4.6 billion

> FY 2023

Actuarial Payment \$9.1 billion Normal Cost \$1.2 billion Actual Statutory Payment \$5.9 billion Interest on the Debt \$4.8 billion

> FY 2024

Actuarial Payment \$9.6 billion Normal Cost \$1.3 billion TRS Certified Statutory Payment \$6.0 billion Interest on the Debt \$4.9 billion

> Every \$1 not paid to TRS now requires \$3 in the future to make up for the lost earnings.

Source: TRS actuarial valuation reports



Gov. Pritzker's "Extra" Pension Funding

Stable State Contributions Help Move Funded Ratio in the Right Direction

- > The Governor's FY 2024 budget commits \$200 million *more* in funding to state pension systems than required by law
- > This is the third fiscal year in a row that total pension funding will total more than the statutory requirement
- > Total state pension funding to TRS will exceed \$18 billion in FY 2022, 2023 & 2024
- > After five years of hovering at 40%, the TRS Funded Ratio is inching up
 - ✓ FY 2020 40.5%
 - ✓ *FY* 2021 42.5%
 - ✓ FY 2022 43.8%
 - √ FY 2023 44.9% (projected)
 - √ FY 2024 46.1% (projected)



Source: Illinois State Budget - Fiscal Year 2023 and Fiscal Year 2024







Gemini Pay Period Reporting



- > Formally introduced in the Summer of 2021.
- ➤ Used to capture service and earning information on a pay period basis.
 - ✓ Pay period reporting is required to gather information to comply with the rules and requirements associated with the TRS Supplemental Savings Program (SSP).
- > Since its introduction, numerous enhancements have been implemented.



Gemini Statistics



FY 2021-22

Approximately 50% of Employers were using Gemini, for pay period reporting, and were considered "caught-up".

FY 2022-23

- ➤ More than 99% of all eligible Employers have used Gemini.
 - ✓ Approximately 95% of Employers are either caught-up or close to being caught-up.



Gemini Annual Certification



In addition to pay period reporting, the information reported via Gemini is used to complete the Annual Certification process.

FY 2021-22

Of those Employers who were caught-up, many were able to use that data to complete their annual certification.

FY 2022-23

Expectations: With most employers being caught up, we anticipate a cleaner process by being able to use the data obtained from each Employers pay period reports.



Gemini Employer Assistance



- Reminder: Each Thursday at 9:00 am, TRS Employer Services offers an open forum (via Zoom).
- ➤ All Employers are encouraged, but not required to participate. This forum provides a space to learn, ask questions, and share suggestions.
- > We sincerely appreciate you and the efforts of your staff.
- The Employer Services team can be reached at: employers@trsil.org or 888-678-3675 option 1.







The TRS Supplemental Savings Plan



- > TRS implemented the SSP in 2022
- > More than 1,400 participants, more than \$5.7 million in assets
- > The SSP is a 457 (b) retirement savings account that:
 - ✓ *Is optional for eligible TRS members*
 - ✓ *Is designed to supplement a member's TRS pension not replace it*
 - ✓ *Offer both pre-tax or Roth savings options*
 - ✓ Allows members to choose deferral amounts and make investment choices
 - ✓ Offers a competitive, cost-effective plan with a diverse investment array
- > New, eligible TRS members hired after January 1, 2023 are automatically enrolled, as required by state law, but can opt out if they wish
- > So far since January, 250 members have been auto-enrolled



SSP Active Member Eligibility & Participation



These TRS members are eligible for the SSP:

➤ All full-time and part-time contractual employees

These TRS members can <u>participate</u> in the SSP:

➤ All full-time and part-time contractual employees *whose employers* have formally adopted the SSP

These TRS members are ineligible for the SSP:

- > Substitutes, part-time non-contractual (hourly), extra duty only
- > Retired and inactive members




The SSP Member Experience



- Employers are encouraged to provide new FT or PT contractual TRS members the TRS Benefits

 New Hire Flyer and SSP Plan Highlights to let new employees know about the Plan and what to expect.
- ➤ Voya will mail information to the employee's home address providing detailed information about the employee's specific SSP enrollment options.
- ➤ These documents and more, including enrollment guides, investment information and financial wellness tools and resources are available without logging in at trsilssp.voya.com.





The Employer's Role & Status in the SSP



- ➤ Timely and accurately report active members' employment information via Defined Benefit (DB) reporting to TRS in Gemini.
- ➤ Timely and accurately process and remit SSP contributions in accordance with TRS guidance.
- ➤ Monitor SSP participants' 457(b) plan contributions for all 457(b) plans maintained by the Employer.

> To Date:

- ➤ 436 Employers have submitted over 6700 Defined Contribution (DC) reports in Gemini.
- > Over 500 Employers have not submitted a DC report in Gemini and/or do not have an active member enrolled in the SSP.



The TRS SSP Process



Contributions debited by Voya via the ACH process and posted to

Employer reports eligible employee via DB Reporting

> TRS sends Eligibility File to Voya

Employer deducts contributions from payroll and submits DC report via Gemini

Employee's account

Voya mails PIN Letter & Enrollment Guide to Eligible employee*

Voya sends Enrollment confirmation to Employee Employee enrolls or makes changes via Voya or is automatically enrolled

Contribution election sent to TRS and Employer(s) via SSP Deferrals Report *Upon initial eligibility; Notice and PIN reminder sent to rehires. Employees identified for automatic enrollment also receive a 15-day reminder in the mail if they have not already opted out or made another election.



The TRS Deferrals Report



- ➤ The SSP Deferrals Report reflects all SSP enrollments, changes and cancellations.
- ➤ An email is sent when a new SSP Deferrals Report generates.

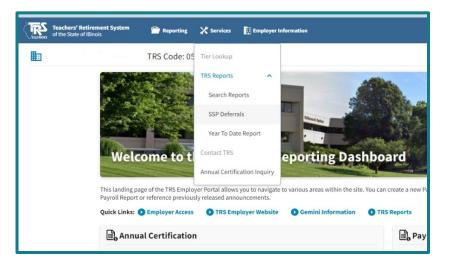
From: TRS Gemini Messenger (<u>TRSGeminiMessenger@trsil.org</u>)

To: Reporting and Accounting Gemini Contacts

Subject: ATTENTION: Your District Has a New SSP Deferrals Report Updated XX/XX/20XX

➤ The report is in the Gemini Employer Portal under *TRS Reports*.





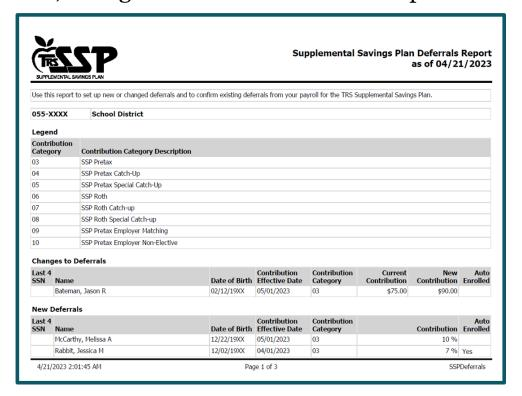


The TRS Deferrals Report

➤ Process deferrals according to the most recent SSP Deferrals Report, on the first pay period with a begin date on or after the Contribution Effective Date as indicated on the Report.

> Do not process new deferrals, changes or cancellations until reported via the

SSP Deferrals Report.





Contribution Amounts are per pay deferrals:

- Flat dollar amounts should be deducted from each scheduled pay period.
- Percentage deferrals should be deducted from each paycheck (including stipends and extra pays).

SSP deferrals should be reported **as soon as administratively possible** after being withheld from payroll, in accordance with 457(b) and SSP Plan rules.



SSP Reporting and Payments



- > TRS SSP Reporting and Payments are completed in Gemini.
 - ✓ Refer to the <u>Supplemental Savings Plan Employer Reporting File Format (Version 2.10)</u>.
 - ✓ You can submit multiple DB and DC (SSP) reports each day.
 - ✓ We recommend uploading a separate file for SSP deferrals.
- Reporting Training and Resources on the TRS Employer's Website.
 - ✓ SSP Automatic Enrollment Training
 - ✓ Employer SSP Reporting Training, August 2022
 - ✓ <u>Defined Contribution Reporting File Upload Process SSP</u>
 - ✓ <u>Defined Contribution Reporting Replication Process SSP</u>
- > SSP deferrals are withdrawn from the account in Gemini via ACH pull. **The ACH Company ID for the TRS SSP is 5555587807**. Provide this to your financial institution.



SSP Automatic Enrollment Overview



Provision	Eligible Automatic Contribution Arrangement (EACA)		
General Description	Eligible members of participating employers are automatically enrolled into the plan. but are given 30 days to make their own election, including to opt-out, before their Automatic Enrollment Effective Date.		
Eligible Members	Full-time or part-time contractual members <u>first employed in a TRS-covered position on or after January 1, 2023</u> , and employed by an employer who has adopted the SSP.		
Contribution Rate	3% of pre-tax <u>compensation</u>		
Investment of Automatic Contributions	Using the member's date of birth, the age-appropriate Target Date Fund is the default investment. Contributions remain invested in Target Date Fund until the member provides investment direction.		
Ability to Opt Out of Automatic Enrollment	The member has 30 days to opt out before their Automatic Enrollment Effective Date. Contributions are effective the first of the month following the Automatic Enrollment Effective Date. Once initiated, members may elect to stop contributions at any time.		
Participant Withdrawal of Automatic Contributions	If automatically enrolled, the member may request to have contributions returned. The request must be made within 90 days of the first contribution.		
Notice Required	Yes		
Timing of Notice	Initial & Annual Notice requirement		



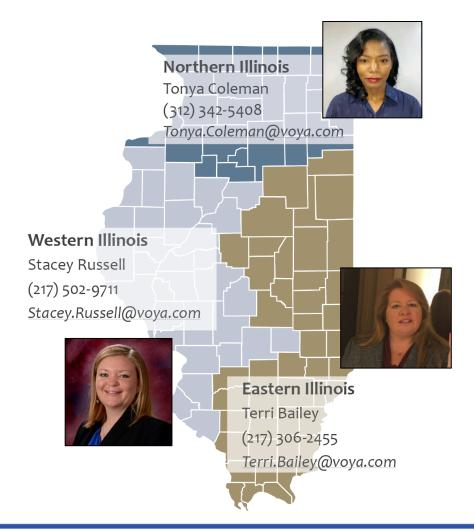
Local Voya Education Representatives



To schedule an individual virtual appointment:

trsssp457b.timetap.com

TRS SSP Participant Website **trsilssp.voya.com**





SSP Important Resources



- > Voya TRS SSP participant resources:
 - ✓ TRS SSP Portal: <u>trsilssp.voya.com</u>
 - ✓ TRS SSP Service Center: **844-877-4572** (**844-TRS-457B**)
 - ■Voya Customer Service Associates are available **Monday through Friday**, **7 a.m. to 7 p.m. CT**, except for stock market holidays.
- > Member communications and FAQs:
 - ✓ https://www.trsil.org/Supplemental-Savings-Plan
 - ✓ https://www.trsil.org/member-SSP-FAQs
- > Employer communications, training and FAQs:
 - ✓ SSP: https://www.trsil.org/employers/Supplemental-Savings-Plan
 - ✓ *Gemini:* https://www.trsil.org/employers/Gemini/Resources
- **Employer Reporting:**
 - ✓ <u>employers@trsil.org</u>
- > SSP Payments:
 - ✓ <u>SSPAccounting@trsil.org</u>



Thank You!

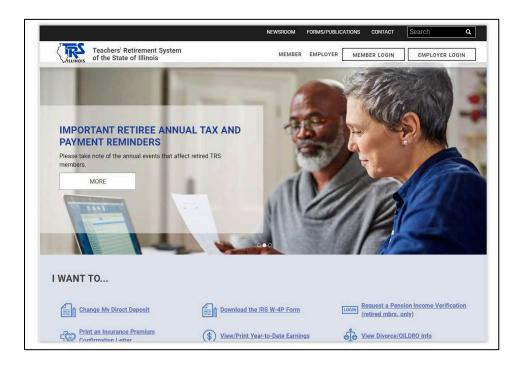








Contact TRS



www.trsil.org

Like us on Facebook

Follow us on Twitter: @ILLTRS

YouTube: @trsillinois

Member Services

To speak to a TRS representative, or to schedule a telephone, in-office or virtual counseling session:

> (877) 927-5877 8:30 a.m. to 4:30 p.m. – Monday-Friday

> > members@trsil.org

Employer Services:

(888) 678-3675 employers@trsil.org

This presentation is only a brief summary of selected educational topics presented by TRS to the IEA and is believed accurate as of the presentation date. However, in the event of inaccuracy or discrepancy, the appliable law or original source of information prevails. For more detailed information, please consult the applicable law and/or the TRS Website: www.trsil.org.

